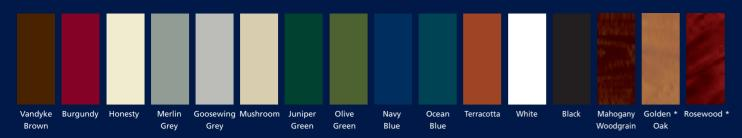
#### **Available colours are:**



\* Laminate finish. The above colours are printed and may not match exactly. Steel colour swatches are available.

#### **Technical Information**



- 1 Roller door curtain
- 2 Internal spring mechanism
- 3 Hardwearing nylon drum wheel
- 4 Polyglide
- 5 Full width PVC weatherseal
- 6 Aluminium bottom rail
- 7 Door stop/roller

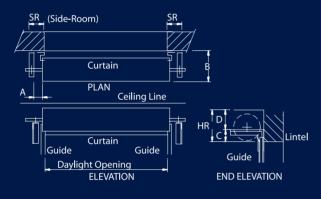
Glidermatic doors require an extra 20mm side clearance on the side the drive unit is required to be fitted.

Sizes - up to 5 metres wide and 3 metres high. Requires no frame so enables the maximum possible opening width for the wider vehicle. Door sits behind the brickwork so can be fitted in arched and unusual garage

Guarantees - so long as the door is reasonably maintained 2 years electrical, 6 years mechanical and 10 years on the door finish. CE tested

Windlock system - should be specified for double doors in very exposed locations and greater side room clearance is required. For advice and information, speak to our technical department or your supplier.

Converting to automatic - whilst manual doors can be easily converted to automatic later, there is a significant cost saving if the unit is factory-fitted



DIMENSION PANEL (mininum sizes) mm							
SERIES A (Hand Operated)	Side Room		Head	Α	В	ر (	D
	Resid.A	Resid.AA	Room				
2100 HIGH	90	125	430	25-100	500	150	280
2400 HIGH	90	125	450	25-100	540	160	290
2700 HIGH	90	125	450	25-100	540	160	290
3000 HIGH	90	125	470	25-100	560	170	300

If recommended headroom is not available the door may still be installed, required headroom should be maintained (n.b. some loss of opening height will occur and the roll of the door will be visible, but this may be disguised









#### **Available from:**



#### **GLIDEROL GARAGE DOORS**

A Division of Gliderol International Limited

**Gliderol Garage Doors Ltd Davy Drive** North West Industrial **Estate** Peterlee **County Durham** SR8 2JF Tel: 0191 518 0455 Fax: 0191 518 0548 E-mail: info@gliderol.co.uk

www.gliderol.co.uk

GlideRol•a•Door®

# **Continuous Sheet Curtain Roller Door**



Space saving roller garage door available in an easy to operate manual version or with the complete luxury of touch-of-a-button automatic operation - you don't even have to get out of the security of your car to open the door. In a wide range of colours designed to match with modern windows, this door is an attractive complement to any home.




www.gliderol.co.uk

GLIDEROL GARAGE DOORS

A Division of Gliderol

Gliderol Garage Doors Ltd Davy Drive North West Industrial Estate Peterlee County Durham SR8 2JF Tel: 0191 518 0455 Fax: 0191 518 0548

info@gliderol.co.uk www.aliderol.co.uk



#### Space saving

Rolls up vertically and does not swing out in front of the garage. You can park right up to the door and have more storage space in the roof of the garage.

#### Easy to operate

Easy to open and close with minimum noise and friction giving reliable performance at all times.

## Security

Unique profile and aluminium bottom rail reinforce our roller doors against intruder penetration.





## Minimal maintenance

No oiling or greasing, just an occasional clean of the guides with white spirit and the door surface with warm soapy water.


#### Weatherseal

Durable weatherseal on the underside of the door prevents leaves and other undesirable materials entering your garage from outside.

# Locking

The double-sided locking system is operated from the central handle and locks from both the inside and outside of the door.

# Glidermatic GRD™ Remote Control Operator



# Security

The risk of another handset using the same code is eliminated as the transmitter uses a different code from one of two billion after every operation.



# Safety


The door reverses automatically should the downward movement of the door be restricted.

# **Quiet Operation**

Noise is reduced as the motor is housed entirely within the roll of the door giving a quiet and smooth performance.

## **Automatic Light**

Illuminates your garage for up to five minutes after the motor is activated allowing you to drive into an illuminated garage.



### Easy to use

Glidermatic remote control allows the door to be opened or closed either by means of a compact hand transmitter or by a wall mounted control box in the garage. Either way, the door opens and closes smoothly and quietly.



Control Box



Inner workings of Glidermatic GRD™

#### External manual release (optional extra)

If your garage has no other entry point an external manual release allows access in case of power failure. This is a simple key switch which connects via a cable to a pin on the side of the motor and upon pulling will disengage the motor to allow manual operation of the door.



External Releas

#### Additional Transmitters (optional extra)

Up to ten transmitters can be used with each Glidermatic motor.

#### Handset Cradle and Sun Visor Clip (optional extra)



Additional Transmitter

Fixed to the wall in your home or clipped to your car sun visor your handset will always be accessible.





Handset Cradle and Sun Visor Clip (optional extra)